
Witness the Celestial Spectacle: A Comprehensive Travel and Field Guide to Observing Totality in Chile and Argentina on December 14, 2020

On December 14, 2020, the moon will cast its shadow across a narrow path in South America, creating a celestial spectacle known as a total solar eclipse. This mesmerizing cosmic event will offer a rare opportunity to witness the sun's corona, an ethereal halo of light that is normally hidden by the sun's intense brightness. Chile and Argentina will be the privileged destinations for this awe-inspiring celestial dance, drawing eclipse enthusiasts, astronomers, and travelers alike.



Total Solar Eclipse 2024: A travel and field guide to observing totality in Chile and Argentina on December 14, 2024 (WhenIsTheNextEclipse.com) by Jamie Carter

★ ★ ★ ★ ★ 5 out of 5 Language : English : 7460 KB File size : Enabled Text-to-Speech Screen Reader : Supported Enhanced typesetting: Enabled Word Wise : Enabled Print length : 113 pages : Enabled Lending



This comprehensive travel and field guide will serve as your indispensable companion as you prepare for and embark on this unforgettable journey.

From planning your itinerary to selecting the ideal observation site, and capturing the perfect celestial photograph, we've gathered all the essential information and expert tips to ensure your eclipse experience is truly extraordinary.

Essential Travel Planning

Choosing Your Destination

The path of totality, where the moon will completely obscure the sun, will traverse a narrow strip of land in Chile and Argentina. Within this path, several cities and towns offer excellent viewing opportunities. Popular destinations include:

- Pucón, Chile
- Puerto Montt, Chile
- Bariloche, Argentina
- San Martín de los Andes, Argentina

Booking Accommodation and Transportation

Accommodation and transportation options in the path of totality book up quickly. It is highly recommended to make your reservations well in advance, especially if you plan to travel during the peak tourist season.

Consider renting a car for flexibility and convenience, allowing you to explore the region and choose the best observation site. Alternatively, organized tours offer transportation and guided experiences, eliminating the hassle of planning your own itinerary.

Preparing for the Eclipse

Witnessing a total solar eclipse is a once-in-a-lifetime experience that requires careful preparation. Here are some essential items to pack:

- Certified eclipse glasses or solar filters
- Tripod and camera (for photography enthusiasts)
- Binoculars or telescope (for enhanced viewing)
- Sunscreen, sunglasses, and a hat
- Snacks and water
- Blanket or chair for comfort

Field Guide to Observing Totality

Understanding the Eclipse Timeline

The total solar eclipse will occur in several stages, each offering unique celestial phenomena:

- 1. **Partial Eclipse:** The moon begins to move in front of the sun, casting a shadow on Earth.
- 2. **Annular Eclipse:** The moon aligns perfectly with the sun, creating a "ring of fire" effect around the moon's silhouette.
- 3. **Total Eclipse:** The moon completely covers the sun, plunging the surroundings into darkness for a few brief minutes. This is the most awe-inspiring stage of the eclipse.
- 4. **Partial Eclipse:** The moon continues to move away from the sun, revealing more of its surface.

Choosing the Ideal Observation Site

Selecting the perfect observation site is crucial for maximizing your eclipse experience. Here are some key factors to consider:

- Clear Skies: Avoid areas with high cloud cover or potential precipitation.
- Unobstructed View: Choose a location with a clear line of sight to the western horizon, where the sun will set during the eclipse.
- Elevated Position: Higher ground offers a better view and reduces the risk of obstructions.
- Crowds: If you prefer a more secluded experience, consider venturing away from heavily populated areas.

Capturing the Celestial Spectacle


Documenting the total solar eclipse through photography is a rewarding endeavor. Here are some tips for capturing stunning images:

- Use a tripod: This will ensure stability and prevent camera shake, especially during longer exposures.
- Set the exposure manually: The rapidly changing light conditions during the eclipse require manual adjustments to capture the details.
- Experiment with filters: Neutral density filters can reduce the sun's brightness, allowing you to capture the corona's delicate features.
- Be patient and persistent: The eclipse is a fleeting event, but with patience and experimentation, you can capture unforgettable shots.

Additional Tips and Resources

- Check weather forecasts regularly to monitor cloud cover.
- Familiarize yourself with local customs and cultural norms.
- Pack for all types of weather conditions, including rain and cold.
- Stay hydrated and protect yourself from the sun's rays.
- Share your eclipse experience on social media using #Eclipse2020.


Observing a total solar eclipse in Chile or Argentina on December 14, 2020, is an unforgettable experience that will leave a lasting impression. With this comprehensive travel and field guide, you have the essential information, expert tips, and practical advice to plan, prepare, and witness this celestial spectacle in all its glory. Embrace the wonder of the universe and create memories that will last a lifetime.



Total Solar Eclipse 2024: A travel and field guide to observing totality in Chile and Argentina on December 14, 2024 (WhenIsTheNextEclipse.com) by Jamie Carter

★ ★ ★ ★ ★ 5 out of 5 Language : English File size : 7460 KB Text-to-Speech : Enabled Screen Reader : Supported Enhanced typesetting: Enabled Word Wise : Enabled Print length : 113 pages Lending : Enabled





Gingerbread Friends by Jan Brett

A Magical Tale for the Holidays Jan Brett's beloved holiday classic, Gingerbread Friends, is a heartwarming and enchanting story about the power of love and friendship. It's a...



Happy Birthday Moo Moo Family: A Delightful Tale for Kids of All Ages

Celebrate the Bonds of Family with the Enchanting "Happy Birthday Moo Moo Family" In the charming world of the "Happy Birthday Moo Moo Family," we embark on an...